




# **Place Some Doormats**

Ensure a dust-free entry by strategically placing doormats at all entrances. These mats act as the first line of defense, trapping dirt and dust from shoes and preventing them from making their way into your home.

# Keep Doors **And Windows Closed**

Limit the entry points for dust by keeping doors and windows closed whenever possible. This simple step helps prevent outdoor pollutants and allergens from settling indoors, maintaining a cleaner and healthier living space.






# Clear The Clutter

Keep surfaces tidy and minimize unnecessary items. Clutter attracts dust and makes cleaning more challenging. Adopt a minimalist approach to home decor, creating a cleaner environment that is less prone to accumulating dust.

### Vacuum Regularly This tip is too essential to pass up

on it. Regular vacuuming, especially on carpeted floors, is key to trapping and removing dust particles. Make it a weekly routine to ensure your floors and house stay dust-free for longer.






## **Invest In An** Air Purifier Consider adding an air purifier to

your living space. These devices are designed to filter out particles, including dust, from the air. An air purifier can be a valuable investment in creating a dust-free and healthier indoor environment.

# Set A No-Shoes Rule The perfect complement for

doormats. Designate an area for shoes near the entrance and encourage the family to remove their shoes when inside—you can get some flip-flops or sandals for indoor use only!





Regularly inspect and clean air vents throughout your home. Dust and debris can accumulate in these areas, circulating particles throughout your living space. A quick clean ensures that the air flowing into your home is as clean as possible.



to Create a Dust-Free Home